Primo Testing Best Practice Panel

Panel members:

Amelia Rowe, Lee Houghton, Rachelle Orodio, Sue Harmer, Stacey van Groll

Which questions would you like us to focus on? Pick your top 3

Login to the poll via your laptop / mobile

Slido.com

Enter code:

PrimoTopics

Amelia Rowe - RMIT University

Senior Coordinator, Discovery & Library Systems

System setup = Alma + Primo (local) 2013 | Primo BO MT 2014 | Primo New UI 2017 | SAML2 auth for Primo + Alma

RMIT Library = 5 campuses in Melbourne, 4 with a library, 2 campuses in Vietnam

RMIT stats (80,000+ students | 5,310,910 searches in 2018)





Lee Houghton Librarian (Digital Library Support)

About the University:

34,000+ students, 8 main libraries plus 1 off site store Started with a local Primo installation in 2011, moved to SaaS in 2016, moved to the new Primo UI in 2017, moved from Aleph to Alma in April 2019

Independent Nottingham degree awarding campuses in Ningbo, China and Kuala Lumpur, Malaysia They also now run Alma and Primo new UI To date, all 3 Primo systems still managed by UK staff!

Rachelle Orodio - Monash University

- Application Administrator, Library IS Team
- Primo from June 2010, and New UI from Feb 2019
 - Site: Direct Hosted Back Office (can SSH), multi-institution
 - Design: Multi-search scopes, streamlined search design and OTB philosophy
 - Data: 3 local data sources + PCI
 - Authentication: SAML Okta (Multi-factor authentication)
 - SP Upgrade 2x a year (July & December)
- 78,257 students, 17,469 staff, 206 library staff
- 4.1M physical visits to library
- 2.1M electronic, 1.6M print, 3.2M searches a year
- 4 campuses, 6 libraries in Melbourne, 2 overseas:
 Malaysia & South Africa



Stacey van Groll - The University of Queensland

- Discovery and Access Coordinator, Library Technology Service
- System: Alma & Primo June 2016 | New UI June 2017 | MT BO Single institution | No search scopes | Direct linking | SAML SSO
- Sites: Brisbane, Australia | 3 campuses | 18 libraries
- Collection: 4 local data sources Alma 2.5m (1.28m eBook, 151K eJournal) | UQ eSpace | AtoM | LibGuides
- Users: 58.7K students, 24.6K staff (259 Library), 3.2K extramural
- Searches: 5.8m searches in 2018

Sue Harmer - UNSW Sydney

- Associate Director, Digital Experience and Innovation
- Primo from Oct 2008, and New UI from June 2018
 - Site: MT BO 2017, multi-institution, premium sandbox
 - Design: single/blended search scope and OTB philosophy, UX driven
 - Authentication: Active Directory
- 60,000+ students
- 5,854,332 searches in 2018



What do you do about accessibility?

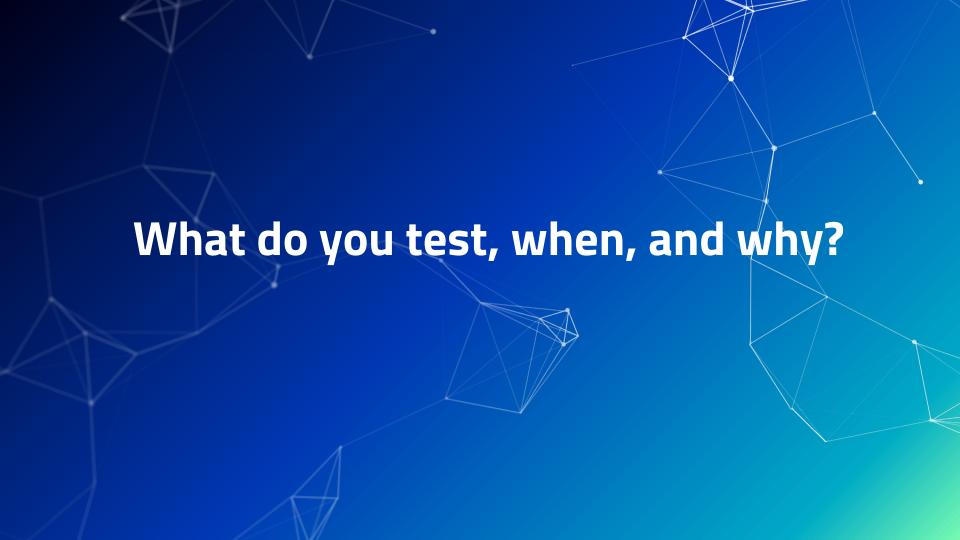
VPAT® (Voluntary Product Accessibility Template)

Used by Ex Libris for their <u>Accessibility Conformance Report</u>

Doing a basic accessibility check if you can't do a detailed on

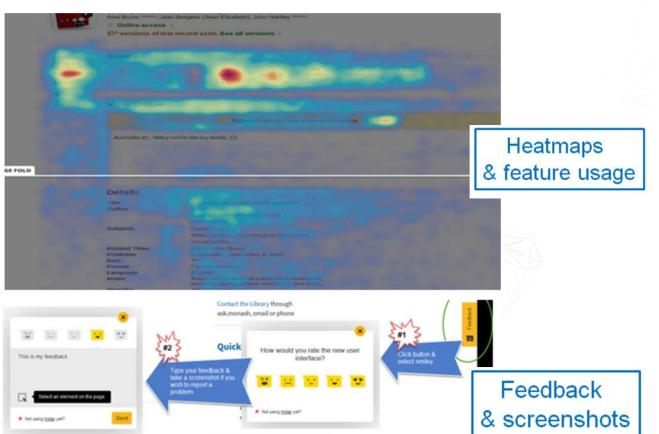
WCAG 2.1 Primer (UK Government)

Open University provide comprehensive disabled library user support



How do you incorporate the user experience & user stories into your testing?

User experience testing using Hotjar

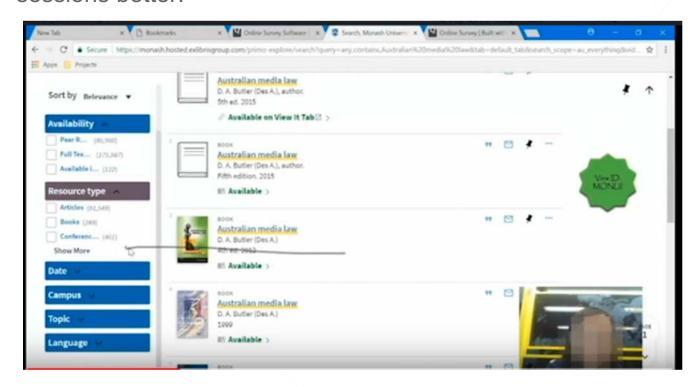






User experience testing using Morae

•Session recording to review mouse movements & analyse sessions better.

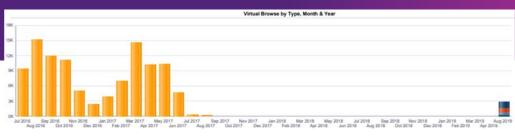






How do you incorporate analytics into your data-driven decision making?

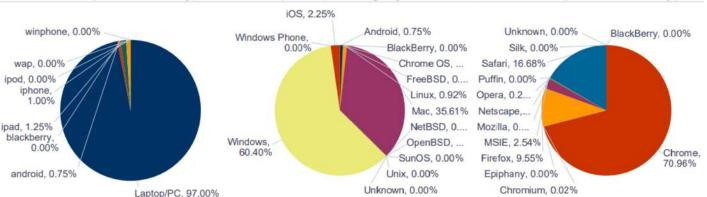




- Area not covered? Virtual Browse on New UI (finally fixed August 2019)
- Defect? Facets on New UI: was Classic UI inflated or is New UI broken?
- Hard to find? Citations Trail (Brief Results icon February 2019, tweaked locally June 2019)
- Not needed? Personalise it
- Who is using it, and why? Library staff focus on Advanced Search
- Core service focus Basic Search, Access, Facets, Citations, Sort

Actions per Device Type Actions per Operating System

Actions per Browser Type



Device	OS	Browser	50.4	
Laptop/PC	Windows	Chrome		
Laptop/PC	Mac	Chrome	19	
Laptop/PC	Mac	Safari	14.5	
Laptop/PC	Windows	Firefox	7.2	
			91.1	

RMIT - Analytics in Primo display decisions

LATERAL LINKING

Usage of Lateral Linking up >300%

Jan-June 2017 = 33,554 Jan-Dec 2016 = 9,867





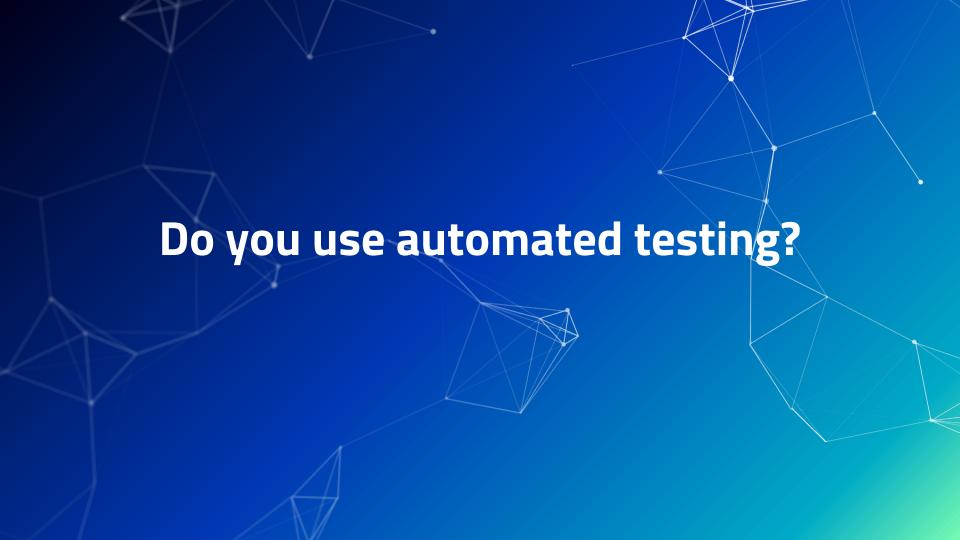
CITATIONS Increased usage Jan-June 2017 = 72,396 Jan-Dec 2016 = 63





When do you release new features? And why do you wait?

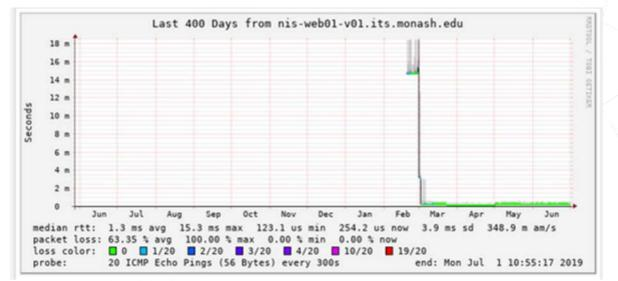
How do you let users know about known issues? System downs and long standing issues



Automated testing using Katalon Plugin & Network Ping



	Start	End	May 30, 2019	Start	End	July 1, 2019
Basic Search	11:52:04	national designation of the contract of the co	12 seconds	11:02:52		3 ml sec
Advanced Search	12:00:42	12:00:53	11 seconds	11:04:21	11:04:31	10ml sec
AZ Ejournals	12:15:18	12:15:27	9 seconds	11:05:12	11:05:23	11ml sec
Add to Eshelf	12:36:39	12:36:47	8 seconds	11:07:26	11:07:33	7ml sec





Continue the conversation...

Post questions and share ideas on the primo-list

Upload your test plans to Google Drive:

https://drive.google.com/drive/folders/1LFqJCPrK3gBW

903dpg2yz4C6Ex42pySn?usp=sharing

Or contact us via email:

amelia.rowe2@rmit.edu.au rachelle.orodio@monash.edu

s.vangroll@library.uq.edu.au

lee.houghton@nottingham.ac.uk

s.harmer@unsw.edu.au