



IGeLU 2022 hybrid conference

Ondřej Fabián, Tomáš Baťa University in Zlín, Head of Library Jiří Pavlík, National Library of Technology, Czech Republic, SFX WG chair

Tomas Bata University in Zlin





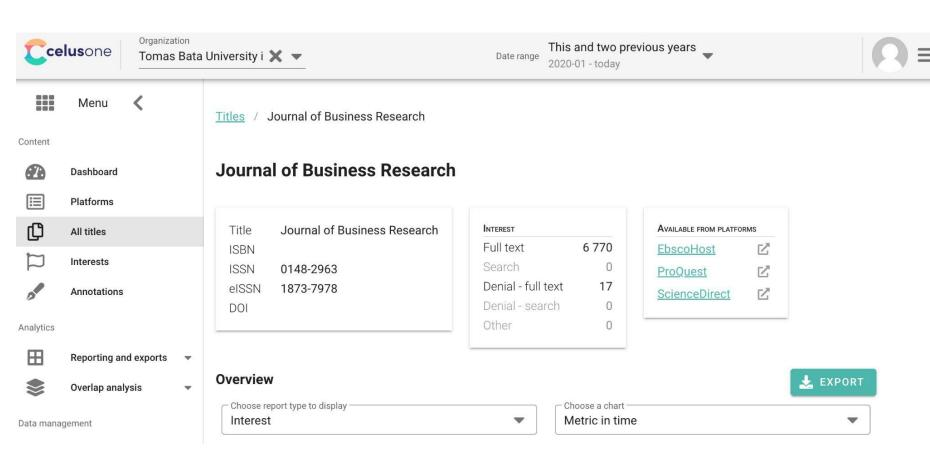


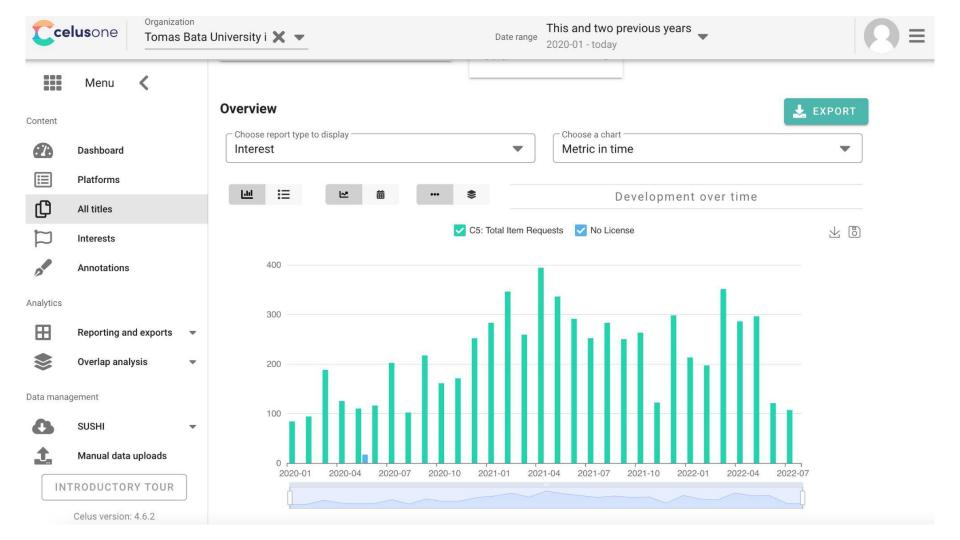
What's new in CELUS

- UStat replacement, harvesting and analysis of both COUNTER and non-COUNTER statistics, powerful yet simple and affordable solution, handy support for SUSHI feeds, developed in cooperation with CzechELib, used worldwide
- https://www.celus.one

- What's new
 - new advanced reporting
 - export sushi credentials for credentials back up
 - tags for journals, platforms, organisations coming soon ...

- Usage across all platforms
 - Usage across publisher and aggregators platforms





- e-journals access denials
- e-books access denials
 - per-title purchases across platforms, EBA planning, printed version purchases

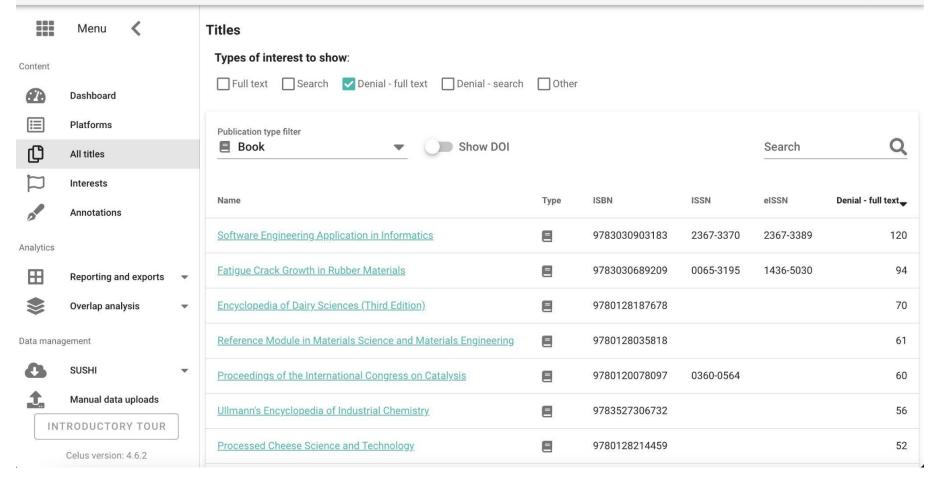


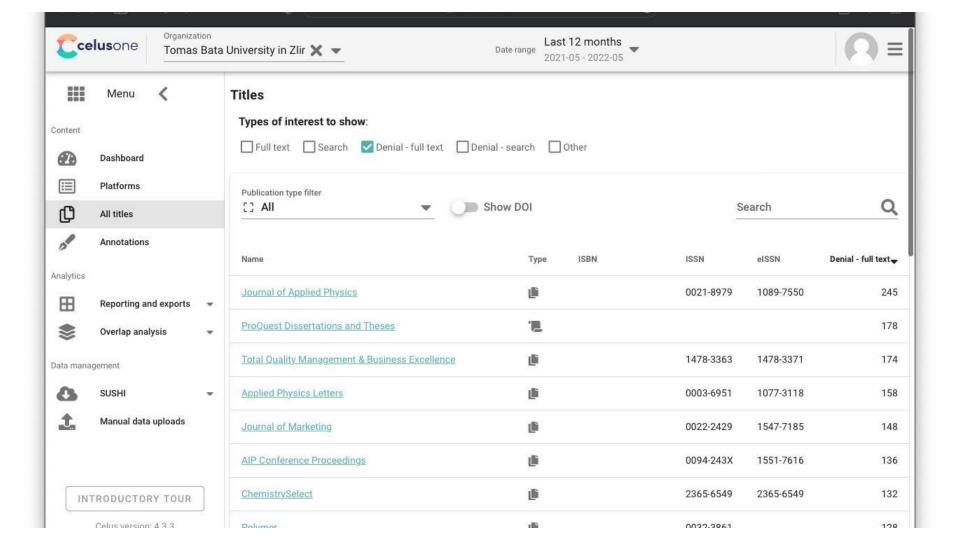
Organization

Tomas Bata University i 🗶 🔻

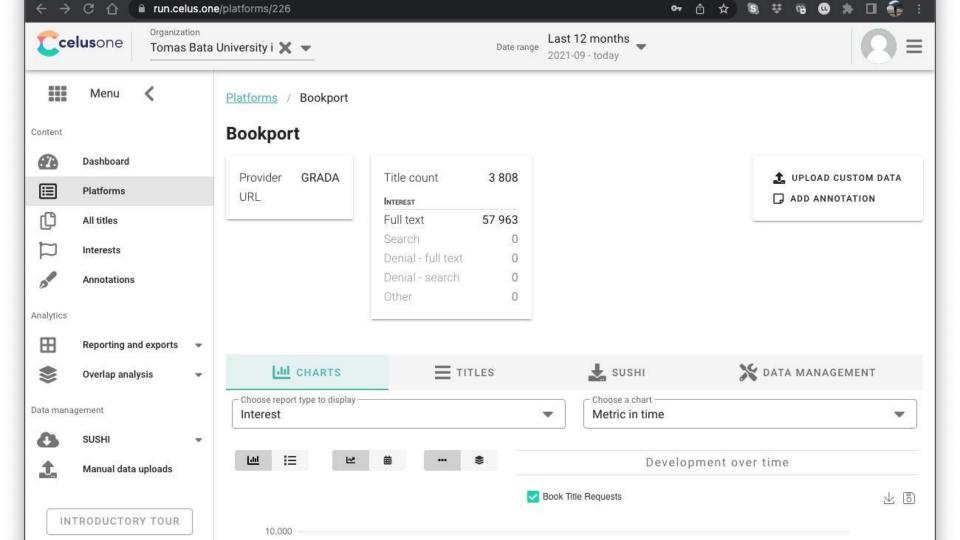
Date range Last 12 months 2021-09 - today

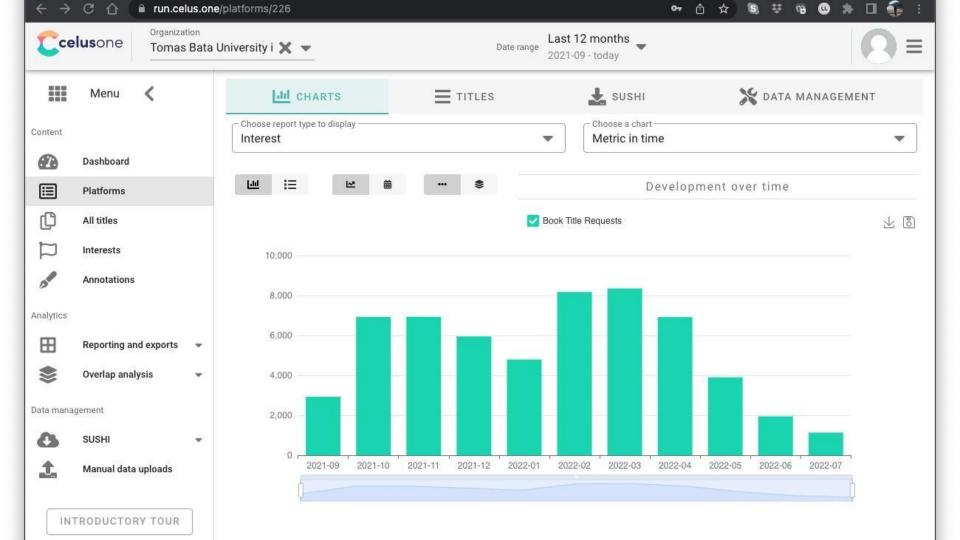




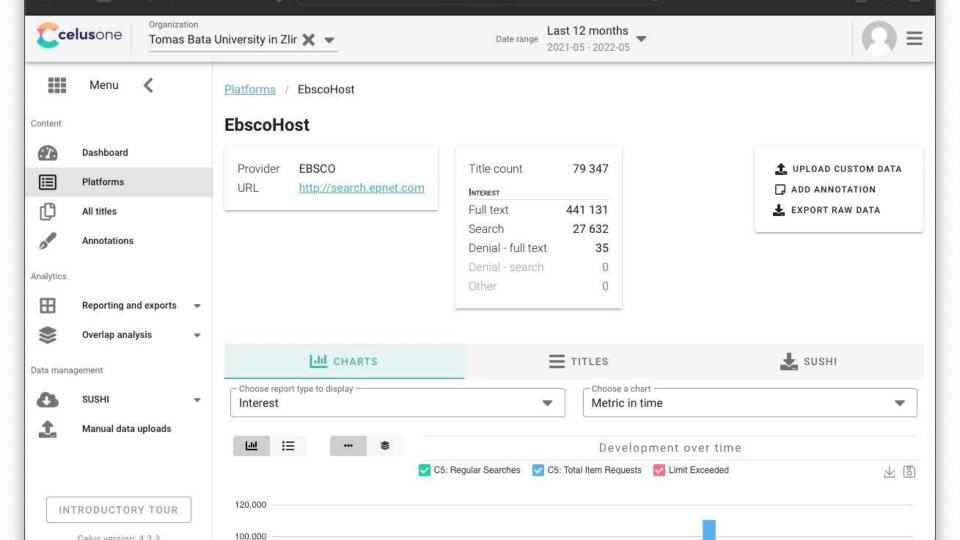


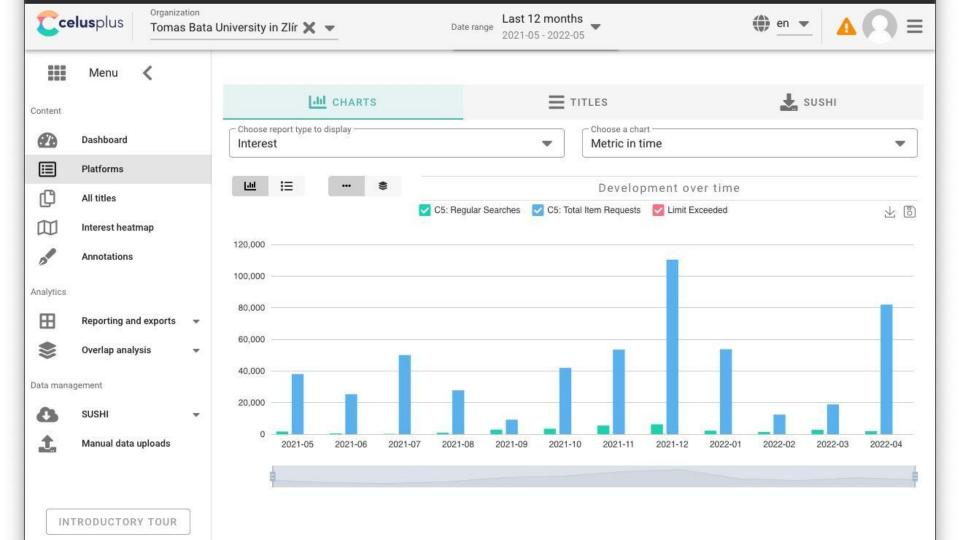
- monitoring and managing e-resources propagation
 - BOOKPORT

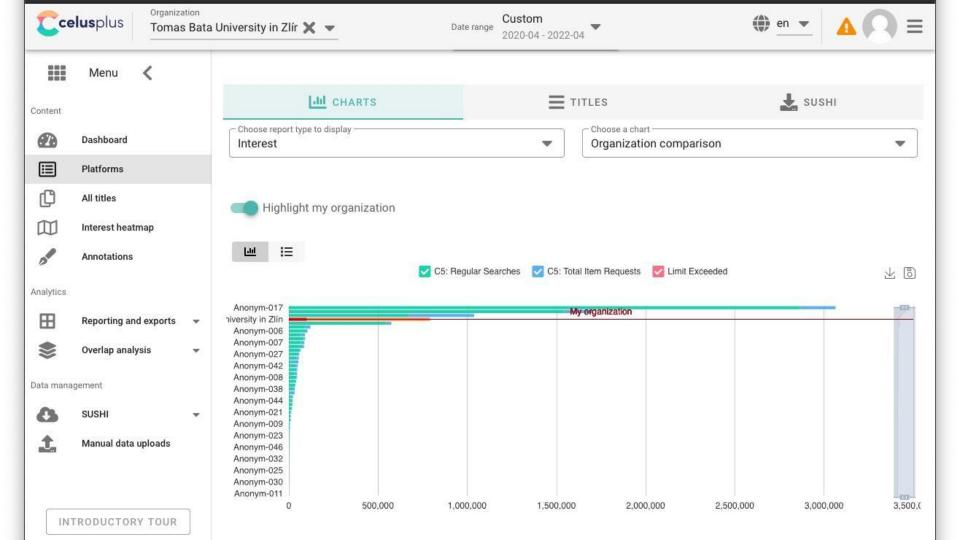




- EBSCO May contest monitoring
 - usage monitoring across consortia







Květnová soutěž využívanosti EBSCO databází

pro členské instituce CzechELib | od 2. května do 31. května 2022



Žebříček TOP 10 institucí s nejvyšším nárůstem počtu vyhledávání v EBSCO databázích – celkové výsledky soutěže, 2.5. – 31. 5. 2022

Výhercům gratulujeme!!! První tři instituce se mohou těšit na věcné ceny (viz níže).



1. Masarykova univerzita



2. Univerzita Palackého v Olomouci

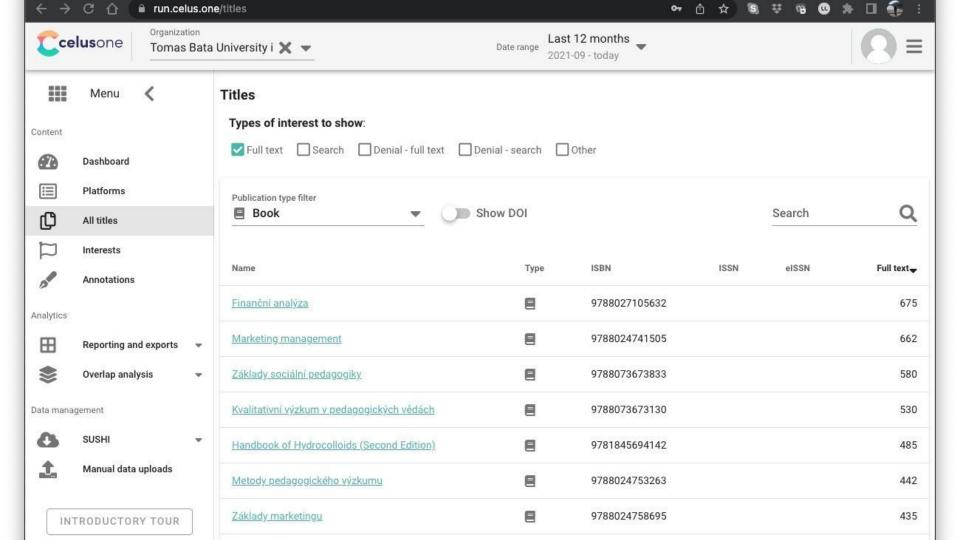


3. Univerzita Tomáše Bati ve Zlíně

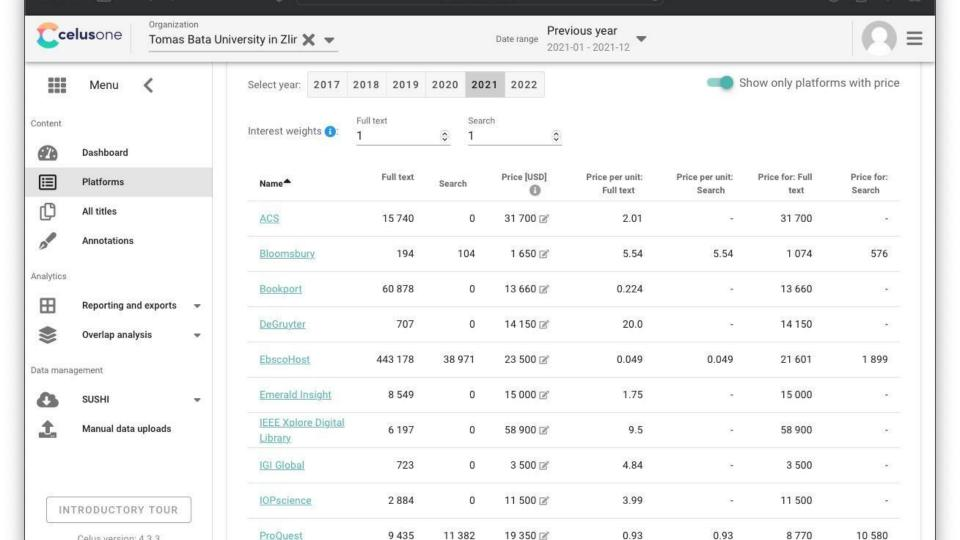


4. Ostravská univerzita

- top e-book titles
 - purchase decision evaluation
 - EBSCO eBooks, Taylor & Francis eBooks, Wiley Online Library e-books, SpringerLink e-books...
 - usage both on a platform and across platforms



price per fulltext analysis

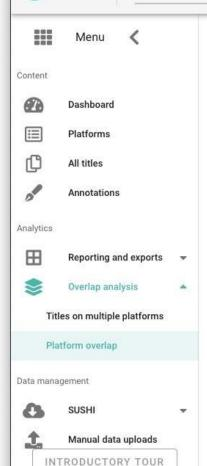


- overlap analysis
 - platforms overlap
 - portfolio optimization
 - subscription drop off simulation

Date range

Last 12 months 2021-05 - 2022-05





Columnarcion: 422

TFORMS OVERLAP WITH INDIVIDUAL PLATFORMS

PORTFOLIO OPTIMIZATION

CANCELLATION SIMULATION


The following table shows how many titles are shared between platforms. It contains only platforms which have at least one title common with other platform.



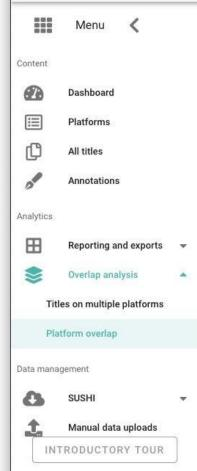
You can switch between absolute and relative overlap representation. If unclear, use the tooltip for each value in the table for explanation of the meaning of the number.

| 123 % | | Bloom | Bookp | DeGru | net Ebscol | lost 15 | lore lelelo | pal | 12 | | gs. | | sciences | jirect . |
|----------------|--------|--------|--------|--------|---------------|---------|-------------|--------|--------|--------|------|------|----------|----------|
| | ACS | Bloom | Books | DeGro | Elosco | EEE | GIGIE | 108 | ONE | Produc | RSC | Sage | scient | Scita |
| ACS | 100.0% | | | | 18.0% | | | | | 0.6% | | | | |
| Bloomsbury | | 100.0% | | | 1.1% | | | | | | | | | |
| Bookport - New | | | 100.0% | | 1.3% | | | | | 0.0% | | 0.0% | | |
| DeGruyter | | | | 100.0% | 11.6% | | | | | 0.4% | | | 0.4% | |
| EbscoHost | 0.0% | 0.0% | 0.1% | 0.0% | 100.0% | 0.2% | 0.0% | 0.0% | 0.1% | 1.0% | 0.0% | 0.2% | 1.6% | 0.09 |
| IEEEXplore | | | | | 5.9% | 100.0% | | | | | | | | |
| IGI Global | | | | | 5.8% | | 100.0% | | | | | | | |
| IOP | | | | | 15.1% | | | 100.0% | | 0.8% | | | | |
| OUP | | | | | 56.8% | | | | 100.0% | 1.9% | | | 1.9% | |
| ProQuest | 0.0% | | 0.0% | 0.0% | 34.1% | | | 0.0% | 0.1% | 100.0% | | 0.6% | 0.8% | 0.0 |
| | | | | | 0.40 | | | | | | | | | |









Colue varcion: 4 2 2

| Title type filter: 😝 | Book Journal | 🗸 🍃 Database 💟 🥊 Report 💟 📾 Newspaper |
|----------------------|------------------------|--|
| Multimedia | ☑ ? Unknown ☑ 🖿 Other | ☑ article ☑ ■ Book segment ☑ ⊞ Dataset |
| ✓ Platform | Repository item 🔽 📜 Th | esis or dissertation |

Date range

Total interest: 1 067 519

| | Added interest | Added titles | Added interest % | Cumulative interest |
|--------------------|----------------|--------------|------------------|---------------------|
| EbscoHost | 564 178 | 79 351 | 52.85 % | 52.85 % |
| Scopus | 150 637 | 1 | 14.11 % | 66.96 % |
| WebOfKnowledge | 109 714 | 13 | 10.28 % | 77.24 % |
| ScienceDirect | 100 047 | 4 469 | 9.37 % | 86.61 % |
| Bookport - New | 58 033 | 6 904 | 5.44 % | 92.05 % |
| ProQuest | 16 466 | 1 455 | 1.54 % | 93.59 % |
| WileyOnlineLibrary | 14 506 | 1 510 | 1.36 % | 94.95 % |
| Emerald | 11 591 | 635 | 1.09 % | 96.03 % |
| SpringerLink | 9 975 | 4 164 | 0.93 % | 96.97 % |
| Tandfonline | 8 671 | 1 058 | 0.81 % | 97.78 % |
| Sage | 4 833 | 568 | 0.45 % | 98.23 % |
| ACS | 4 625 | 146 | 0.43 % | 98.67 % |
| IEEEXplore | 3 725 | 1 932 | 0.35 % | 99.01 % |
| RSC | 3 416 | 62 | 0.32 % | 99.33 % |
| IOP | 1 643 | 101 | 0.15 % | 99.49 % |
| T&F ebooks | 1 624 | 914 | 0.15 % | 99.64 % |
| Scitation | 1 080 | 22 | 0.10 % | 99,74 % |

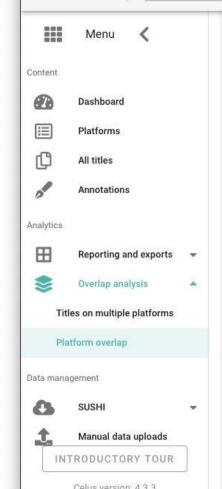


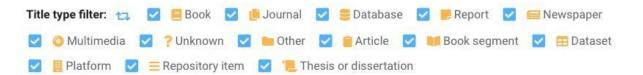
Organization

Tomas Bata University in Zlir ★ ▼

Date range Last 12 months 2021-05 - 2022-05











102 641 / 104 573

1 063 794 / 1 067 519

| | Platform | Title count | Number of unique titles | Interest in titles | Interest in unique titles | |
|--------------|----------------|-------------|-------------------------|--------------------|---------------------------|--|
| ~ | ACS | 178 | 146 | 17 717 | 4 625 | |
| \checkmark | Bloomsbury | 89 | 88 | 306 | 197 | |
| \checkmark | Bookport - New | 6 992 | 6 903 | 59 490 | 58 022 | |
| ~ | DeGruyter | 285 | 250 | 1 277 | 1 047 | |
| ~ | EbscoHost | 79 351 | 75 098 | 564 178 | 424 519 | |
| ~ | Emerald | 635 | 635 | 11 591 | 11 591 | |
| | IEEEXplore | 2 054 | 1.5 | 4 951 | (9.0 | |
| - | ICI Clabal | 657 | 610 | 770 | 707 | |





Univerzita Tomáše Bati ve Zlíně Tomas Bata University in Zlín



Jiří Pavlík & Ondřej Fabián

jiri.pavlik@techlib.cz fabian@utb.cz

