

Making Hidden Treasures Visible with Primo Discovery Collections

Trevor Hough, Metadata & Discovery Coordinator Ceilan Hunter-Green, Metadata & Discovery Manager



Outline

- Who we are
- The basics: What is a Discovery Collection?
- Making and managing Discovery Collections
- Customising Discovery Collections



Making Hidden Treasures Visible with Primo Discovery Collections

University of Leeds

- In Leeds, West Yorkshire
- Established as Leeds School of Medicine in 1831 and Yorkshire College of Science in 1874 which merged in 1884. Formally established as University of Leeds in 1904
- Eleventh largest university in the UK
- Part of the Russell Group of researchintensive UK universities
- Over 39,000 students from 170 different countries and over 9,000 staff of 100 different nationalities








University of Leeds Libraries

- Five libraries with 2.7 million items
- Over 2.5 million annual visits
- White Rose Research open access repositories for papers, theses and data from WR universities (Leeds, York, and Sheffield)
- Five designated collections deemed internationally

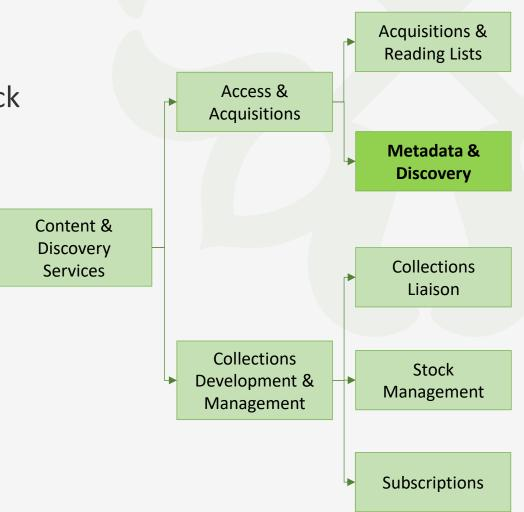
important

- Migrated to Alma in 2019
- Primo VE and a Premium Sandbox



University of Leeds Metadata & Discovery team

- Fourteen staff members
- Work alongside Acquisitions & Reading Lists, Stock Management, Collections Liaisons and Subscriptions teams under Content & Discovery Services banner
- Remit includes:
 - Print and e-book cataloguing
 - Special Collections monograph cataloguing
 - E-resource access, authentication and maintenance
 - Discovery experience development



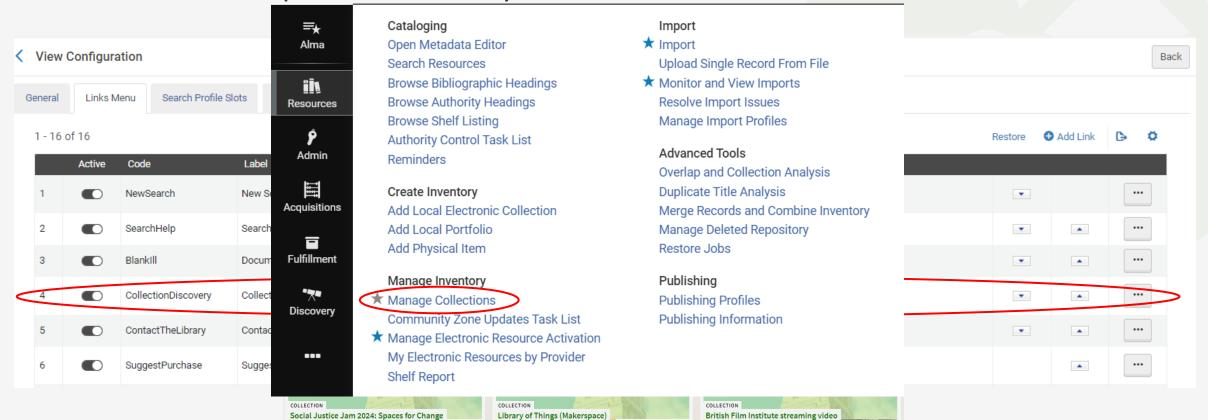
Alma permissions needed to work with Collections

- The following roles can work with collections:
 - Collection Inventory Operator: Create and edit sub-collections and move subcollections between parent collections
 - Collection Inventory Operator Extended together with Collection Inventory
 Operator: Create, edit, and delete top level collections and promote a sub collection to be a top-level collection. Create, edit, and delete sub-collection and
 move sub-collections between parent collections
 - Digital Inventory Operator: Add/remove titles to/from a collection and move a title between collections.
- To configure discovery options (Configuration Menu > Discovery) for Primo VE, you
 must be assigned the role Discovery Admin.

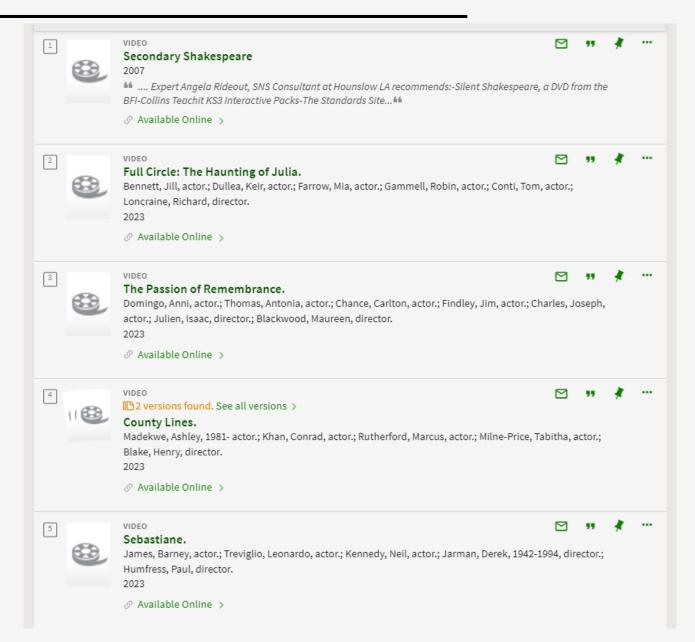
What is a Discovery Collection?

UNIVERSITY OF LEEDS

A way to group material on Primo for easier browsing, promotion of a University initiative, or to celebrate an aspect of our library collection.



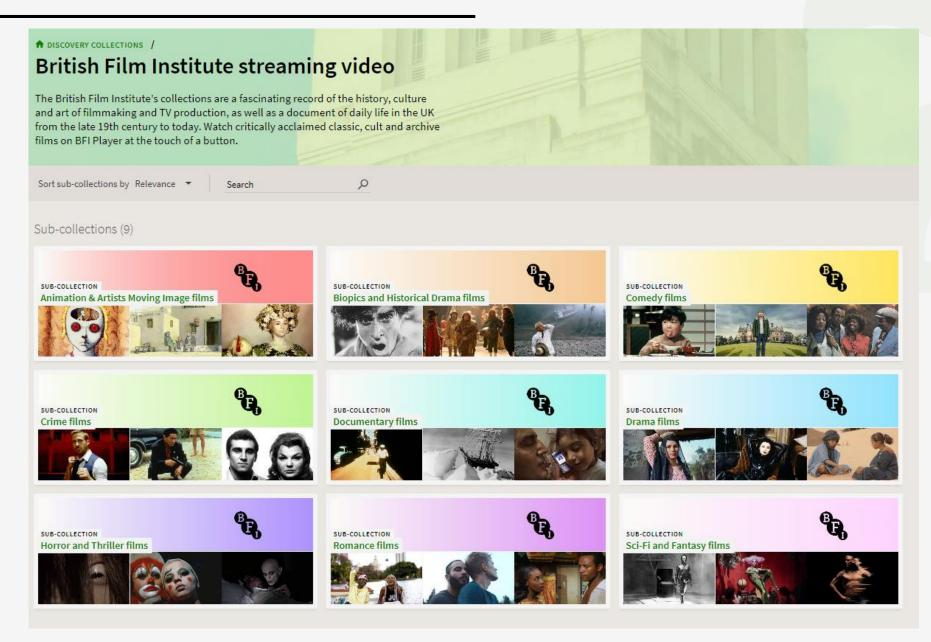
Why do we need Discovery Collections?



Performing a catalogue search for materials can give you very unrelated results...

...and even when you use advanced search, results are not always very browsable!

Why do we need Discovery Collections?




Using Discovery
Collections, the
catalogue
materials are much
easier to collect
and sort in ways
that are more
intuitive for users.

Collections (12)



















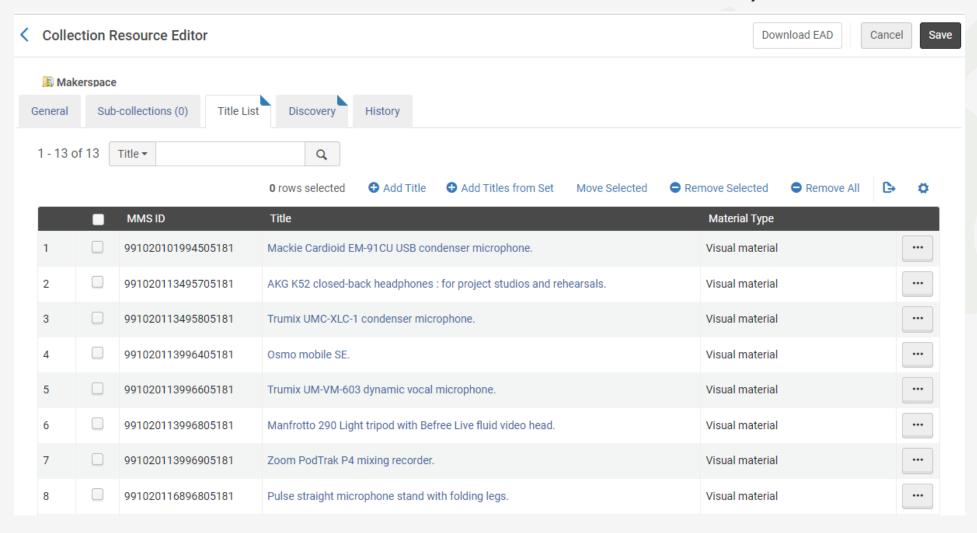






How to make a Discovery Collection

1. Itemised sets: Create a set and add or remove items manually



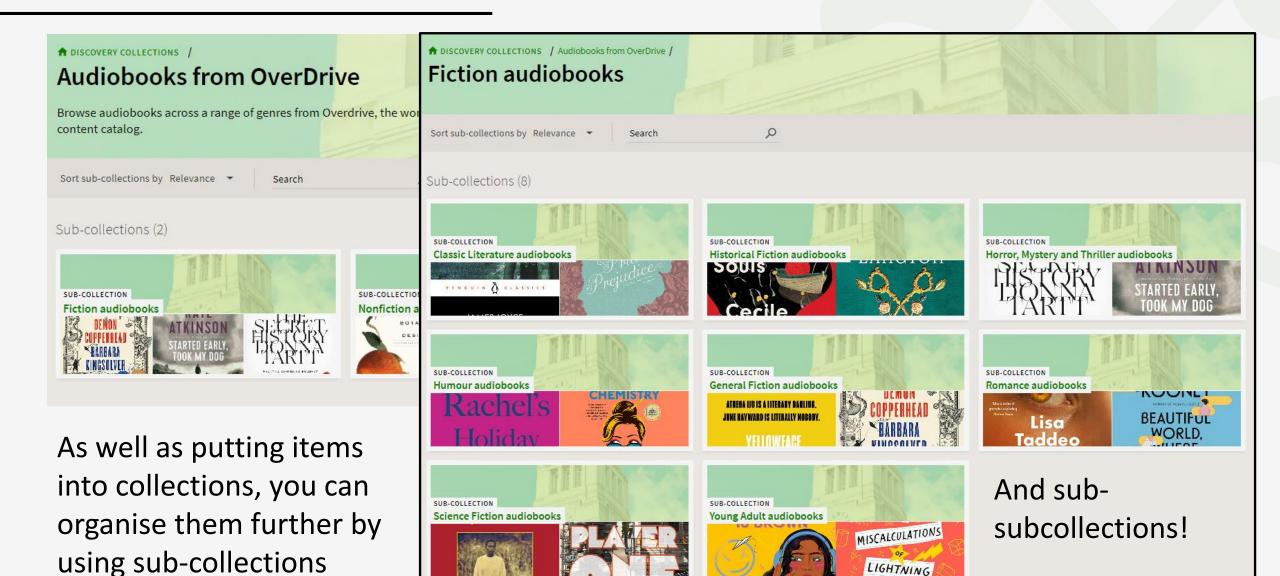
How to make a Discovery Collection

2. Logical sets: Create a set around a query and the collection will be updated automatically with items that fit that criteria

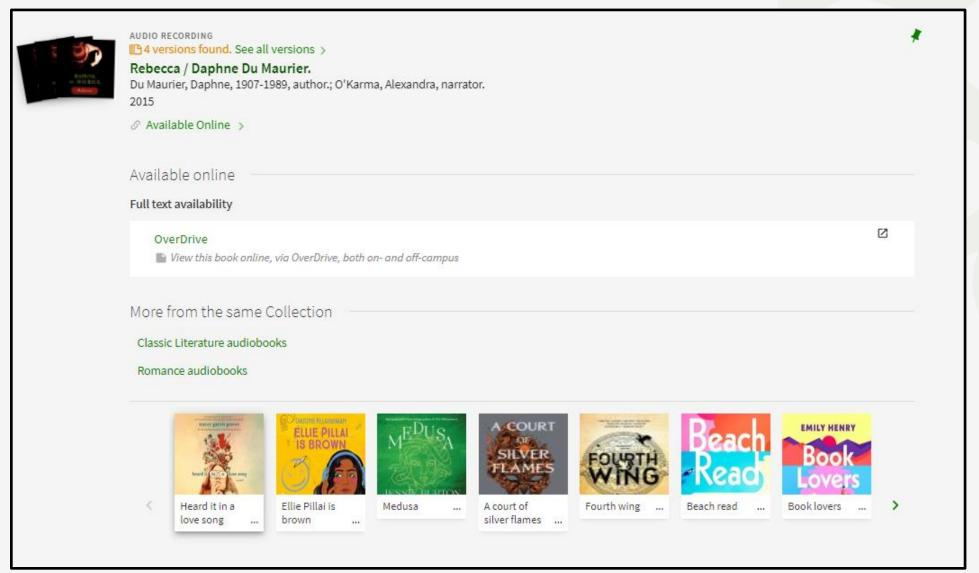
Set Name: MET - CHG - BFI discovery collection - Documentary

Set Type: Logical where (Electronic Collection Name contains keywords "BFI" AND Subjects contains keywords "Documentary") OR (Electronic Collection Name contains keywords "BFI" AND Subjects contains keywords "Non-fiction") OR (Electronic Collection Name contains keywords "BFI" AND Subjects contains keywords "Travelogue") OR (Electronic Collection Name contains keywords "BFI" AND Subjects contains keywords "Performance") OR (Electronic Collection Name contains keywords "BFI" AND Subjects contains keywords "Narrative music video")

Collections and sub-collections

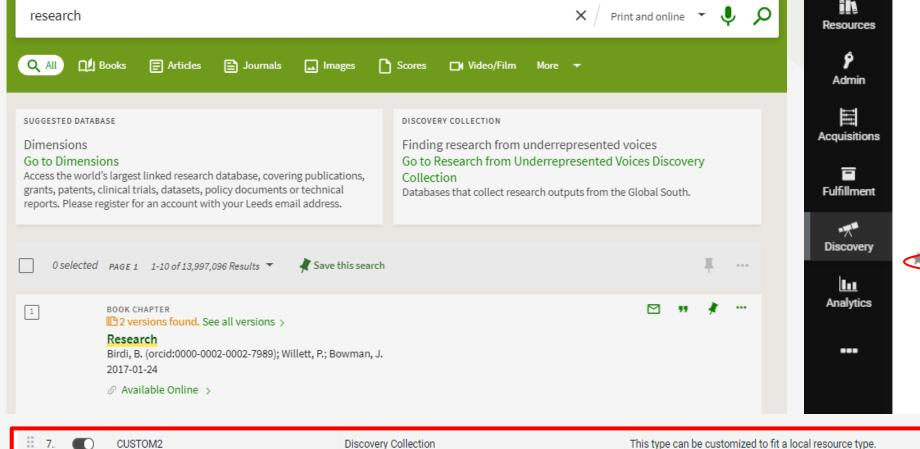


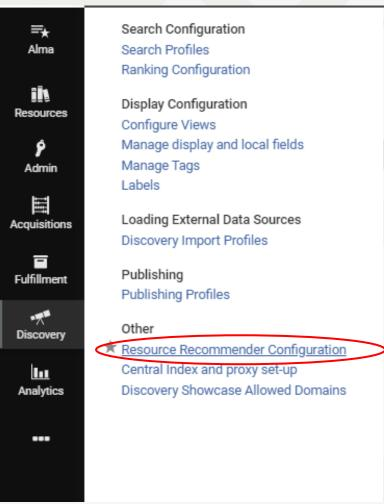
Collections to items and back again



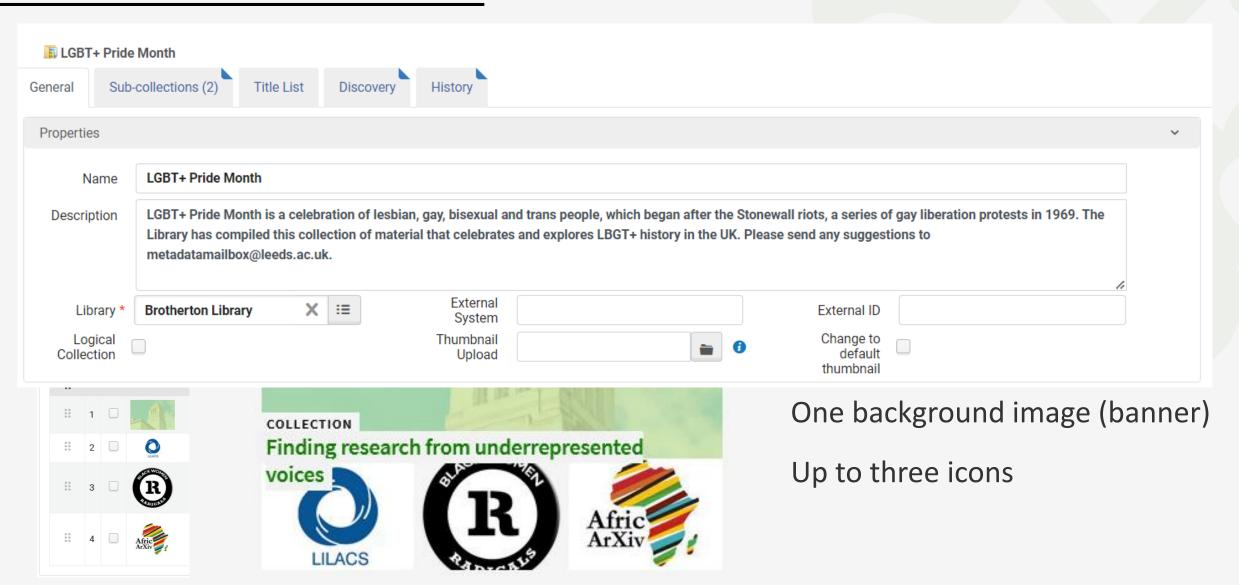
Collection management

Directing search traffic using Resource Recommenders





Customising the display of a collection



Customising the display of a collection

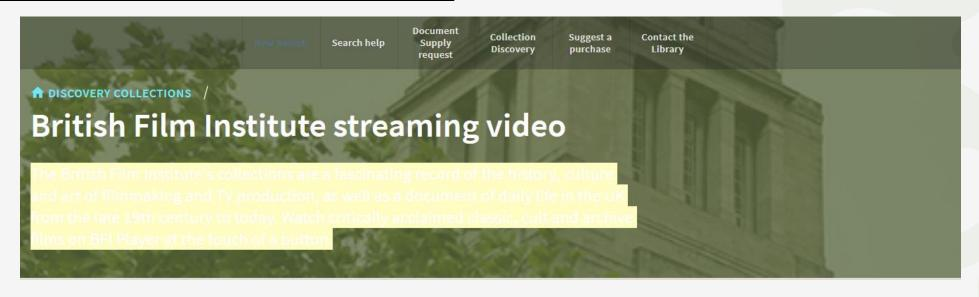


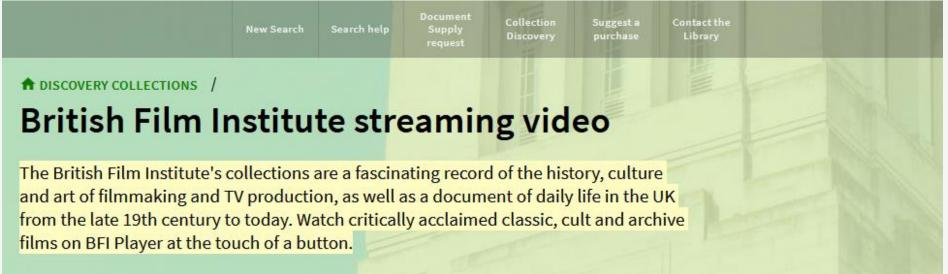
♠ DISCOVERY COLLECTIONS /

Wellbeing Collection

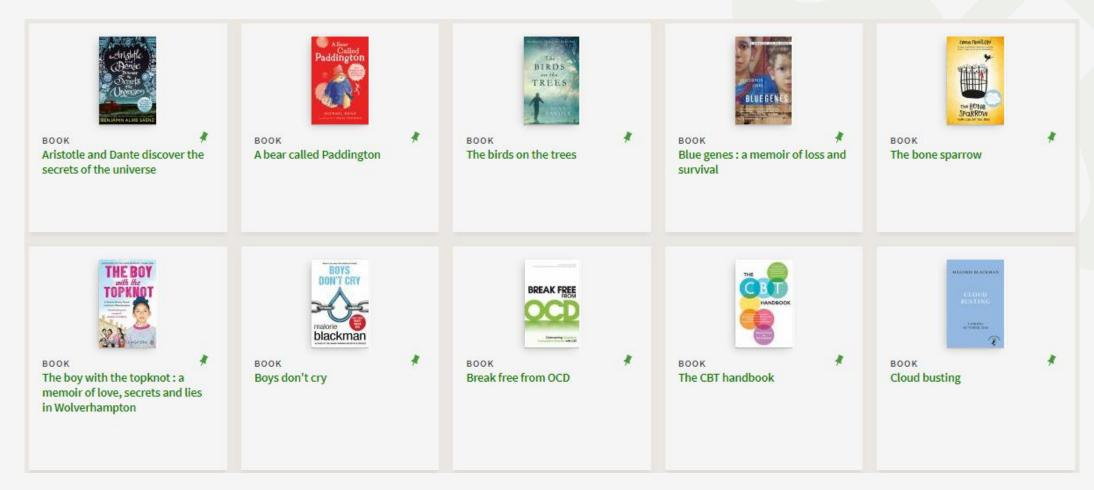
Your health is incredibly important! The aim of this list is to provide you with a starting point for initial reading and information around a range of wellbeing topics, including links to other resources. Sometimes you may need to reach out to a support service. For students, you can find more information and support available to you during your time here at Leeds University from the <u>Student Wellbeing website</u>. The Student Wellbeing Service can help you manage personal issues that might impact on your studies and your life and offer a range of options to support you during your time here. For staff, you can find more information about wellbeing support by going to the <u>Staff</u> Wellbeing website. This list is not designed to replace medical or healthcare advice. If you need support with your wellbeing, please contact a health professional or Student Wellbeing as soon as possible. Stay Well, Stay Safe!

New feature! HTML code in the collection descriptions allows for working links





Adding author and publication date to the gallery view



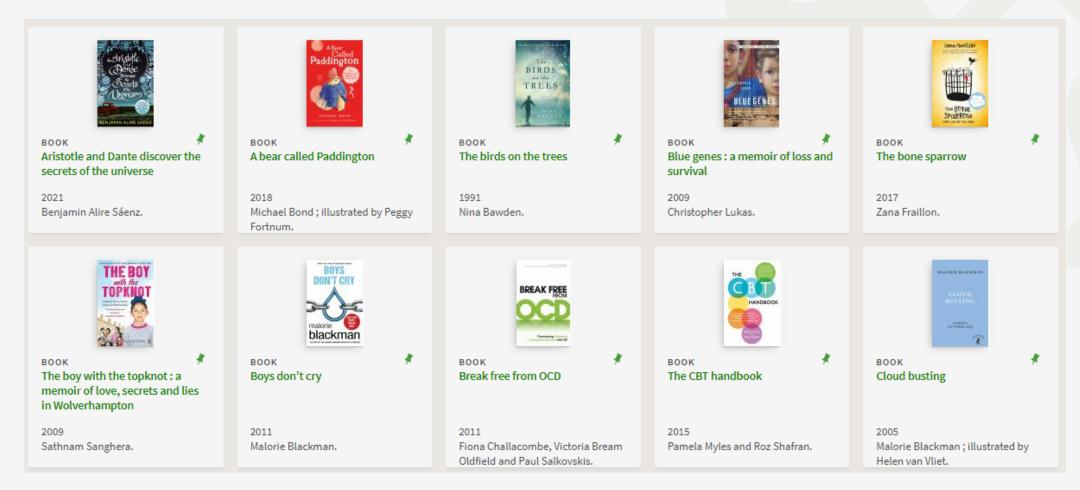
Extract the author and publication date with JavaScript

Display the information with CSS


```
/* TJH Display of author and year in Discovery Collections */
prm-gallery-item-after {
padding-top: 20px;
padding-bottom: 20px;
padding-left: 0.5em;
padding-right: 15px;
display: block;
margin-top: -60px;
margin-bottom: 50px;
prm-gallery-item-after div {
margin-top: -10px;
display: -webkit-box;
-webkit-box-orient: vertical;
-webkit-line-clamp: 3;
overflow: hidden;
text-overflow: ellipsis;
font-size: small;
```

```
// Author and publication year in Discovery Collections
   app.component('prmGalleryItemAfter', {
   bindings: {
   parentCtrl: '<'</pre>
   controller: function () {
   var $ctrl = this;
   $ctrl.$onInit = function () {
   try {
   // $ctrl.author = $ctrl.parentCtrl.item.pnx.addata.au[0];
   // 245$c assigned to Local Display Field 59
   $ctrl.author = $ctrl.parentCtrl.item.pnx.display.lds59[0];
   } catch (e) {
   $ctrl.author = '';
   try {$ctrl.date =
   $ctrl.parentCtrl.item.pnx.display.creationdate[0];
   } catch (e) {
   $ctrl.date = '';
   $ctrl.hasDate = !!$ctrl.date;
   $ctrl.hasAuthor = !!$ctrl.author;
   template: `
   <div><span ng-if="$ctrl.hasDate">{{$ctrl.date}}</span><br />
   <span ng-if="$ctrl.hasAuthor">{{$ctrl.author}}</span></div>
   });
   // END author and publication year in Discovery Collections
Making Hidden Treasures Visible with Primo Discovery Collections
```

Gallery view with author and publication date



Roadmap/wishlist



2024 Roadmap – CDI and external records can be displayed in collection discovery

Wishlist items from the Idea Exchange:

- Add facets into the Collection Discovery UI
- Sub-collection searches
- Add a button "View this collection as search results"

Useful resources



Primo Views website:

https://primoviews.org/combined_code/collection-discovery/



University at Buffalo's Collection Spotlights:

https://search.lib.buffalo.edu/discovery/collectionDiscovery?vid=0

1SUNY_BUF:everything



W3 Schools CSS Tutorial:

https://www.w3schools.com/css/default.asp



Primo mailing list:

https://exlibrisusers.org/postorius/lists/primo.exlibrisusers.org/



Any questions?



Ceilan Hunter-Green: c.hunter-green@leeds.ac.uk

Trevor Hough: <u>t.j.hough@leeds.ac.uk</u>



QR code for University of Leeds Discovery Collections top level page

Leeds University Library Leeds, United Kingdom LS2 9JT Library no library.leeds.ac.uk

Alma permissions needed to work with Collections

- The following roles can work with collections:
 - Collection Inventory Operator: Create and edit sub-collections and move subcollections between parent collections
 - Collection Inventory Operator Extended together with Collection Inventory
 Operator: Create, edit, and delete top level collections and promote a sub collection to be a top-level collection. Create, edit, and delete sub-collection and
 move sub-collections between parent collections
 - Digital Inventory Operator: Add/remove titles to/from a collection and move a title between collections.
- To configure discovery options (Configuration Menu > Discovery) for Primo VE, you
 must be assigned the role Discovery Admin.