What is digital accessibility, and what can academic libraries do to be compliant?

Tobe Amadi and Lizzie McCauley

The Open University Library October 2024





The Open University Library Services

Library Services is the Open University's (OU) multi-award-winning academic library based in Milton Keynes, Buckinghamshire.

Our vision is to connect the whole OU community with world-class information, technology, and award-winning expertise to facilitate knowledge creation.

As a public sector body that specialises in online and distance learning, digital accessibility is one of our priorities.



Who are we?

Tobe Amadi | Lizzie McCauley

Digital Services Development Officer

Digital Services and Metadata

Library Services

Learner and Discovery Services (LDS)

www.open.ac.uk/library

<u>Library-projects@open.ac.uk</u>







Agenda

- 1. What is digital accessibility?
- 2. Legislation and compliance
- 3. Accessibility auditing Primo VE
- 4. What happens if we do not comply?
- 5. Online free accessibility course





What is digital accessibility?

Digital accessibility is making a website or mobile app accessible and making sure it can be used by as many people as possible. This includes those with:

Cognitive and Visual Motor/Mobility Sensory **Auditory** Intellectual Difficulty or Deafness Reactions Visual Learning inability to use (seizures) to a difficulties impairments Hearing visual strobe or including: the hands impairments Cognitive flashing effects disabilities Blindness Tremors Partial hearing Autism Loss of fine Low vision and loss spectrumpoor eyesight motor control related sensitivity Colour blindness (noise, light,



Paraphrased from https://en.wikipedia.org/wiki/Web_accessibility Last accessed: October 2023

touch)

Why is digital accessibility important?

Accessibility compliance: Accessibility testing identifies areas in your digital platforms that might create barriers for users with disabilities.

User-friendly experience: Accessibility principles often lead to cleaner interfaces, clearer information structures, and responsive designs.

Institutional reputation and trust: A commitment to accessibility demonstrates that your institution values diversity and cares about the experience of all users. This builds trust and loyalty, fostering a positive brand image.

Legal compliance: Non-compliance can lead to costly lawsuits and reputational damage, making testing a smart investment to avoid these risks.

Future-proofing your digital assets: As technology evolves and the population ages, the need for accessible tools will only grow.



Legislation and compliance



Legislation

As a public sector body, what legal obligations do we have?

Laws

- European Accessibility Act
- Section 508 of the Rehabilitation Act (USA)
- The EU Web Accessibility Directive
- United Nations (UN) Convention on disability rights
- The Public Sector Bodies (Websites and Mobile Applications) Accessibility Regulations 2018 (UK)





Public Sector Bodies (Websites and Mobile Applications) Accessibility Regulations 2018

In 2018, the UK introduced the Public Sector Bodies (Websites and Mobile Applications) Accessibility Regulations 2018 (PSBAR 2018).

Key requirements set out by PSBAR 2018:

• Digital platforms must meet specific accessibility standards, often referring to the Web Content Accessibility Guidelines (WCAG 2.2).



- Public sector bodies must publish an accessibility statement on their website. This statement clearly explains the level of accessibility currently achieved, any known accessibility issues, how to report problems, and contact details for the person responsible for accessibility.
- Accessibility statements and websites must be regularly reviewed yearly to address any new issues or technological advancements.



Compliance

The World Wide Web Consortium (W3C) is the governing body that publishes the Web Content Accessibility Guidelines (WCAG). WCAG 2.2 was released in 2023.

WCAG 2.2

- Four principles: Perceivable, operable, understandable, robust
- 86 success criteria
- There are three conformance levels in WCAG 2.2.
 Level A (the lowest level), Level AA (recommended level), and Level AAA (the highest level)







Public sector platforms are required by legislation to adhere to WCAG conformance levels A and AA.

Accessibility auditing Primo VE



Auditing a digital platform - Key areas to test

An example of accessibility areas to test

Key areas:

- Colour contrast
- Keyboard navigation
- Images (alternative text)
- Structure
- Labelling
- Zoom 200%, 400%

- Increase font size
- Visible focus
- Sensible focus order
- Skip link
- Text Spacing
- Consistent help





Accessibility auditing tools pt. 1

Automated accessibility testing tools:









Positives: Time-effectiveness, consistent results, reporting.

Disadvantages: False positives, false negatives, limited coverage, and fees are sometimes involved.



Accessibility auditing tools pt. 2

Manual accessibility testing tools:



Keyboard







Positives: It can provide more detailed feedback. It can identify complex issues. Free to use.

Disadvantages: Can be time-consuming. It can be subjective.



Accessibility audit checklist

Using the automated and manual accessibility testing tools, we audit Primo VE against our WCAG 2.2 level A and AA basic Primo VE checklist.

The OU's Library's WCAG 2.2 level A and AA basic Primo VE checklist contains:


- 23 key success criteria
- A description of each success criteria
- · Who benefits from the success criteria
- A record showing if the platform is accessibility compliant



WCAG 2.2 Level A and AA Basic Primo VE Checklist

This is a basic accessibility checklist to help you assess your Primo VE system.

important note: This checklist is just a starting point and worlt cover every aspect or accessibility.



Been of	Success Orberion	Description	For Whom It's Meant	Pass (YN)
*	1.1.1 Non-text context: (Level A)	Content images have descriptive alternative (att) attributes. Decorative images have empty att attributes so they are ignored by screen readers.	Screen reader users who cannot access the information visually, lose vision users who will benefit from an additional technic description, users of handheld devices in brightly its sesse, users who turn off images on their browsers.	
2.	1.3:1 info and Balationships (Level A)	Use the correct HTML for all elements e.g., lists, headings, links, forms and use valid HTML everywhere.	Screen reader and keyboard or keyboard interface users who cannot otherwise interact	

Page 1 of 30

Accessibility statement

Created after auditing, an accessibility statement contains:

- How accessible this website is
- How users can report and give feedback
- Compliance status
- Non accessible content
- What we're doing to improve the website
- How the website was audited



Library Services Accessibility Statement: Library Search (Ex Libris Primo VE)

This accessibility statement applies to Primo VE accessed via https://library-search.open.ac.uk/

The Open University's web presence consists of several million individual pages across numerous websites. We want as many people as possible to be able to use our websites, and accessibility is an essential part of our mission. To adapt the content to your needs or preferences in most cases you should be able to:

- . Change colours, contrasts levels and fonts.
- . Resize text up to 200% without impact on the functionality of the website.
- · Navigate the website using just a keyboard.
 - . tab to 'Skip to content' links at the top of the page to jump over repetitive information to the main content.
 - . tab through the content; the current location will be indicated by a clear visual change
- . Use a screen reader (e.g. NVDA) to:
 - . listen to the content of web pages and use any functionality on the page
 - · list the headings and subheadings in the page and then jump to their location on the page.
 - · bring up a list of meaningful links on the page.
- If you have a print disability we provide <u>SensusAccess</u> to students, which is an automated service that converts files from one format to another, for example, PDF to text, audio, Word or Braille.

For additional accessibility for websites associated with teaching and learning, students should read the <u>Learning Accessibility Statement</u> (you will be required to sign in using an Oper University student or staff account to read this statement). If any module-specific accessibility-related guidance is needed beyond the Learning Systems statement, you will find this in Accessibility Guide on your module website.

For additional accessibility information about Student Support sites (including StudentHome, the Help Centre, Student Policy and Regulations) and other sites designed to support students but excluding the websites covered within the Learning Systems statement, students should read the <u>Student Support Accessibility Statement</u>.

How accessible this website is

We strive to exceed current accessibility standards. However, we know some elements of Open University websites are not fully accessible:

- · Older legacy and archived material.
- . Some third-party content not created by The Open University.
- . Sites linked from Open University pages but not run by the Open University.
- . Older PDFS and Word documents may not be fully accessible to screen reader software

We aim to provide accessible alternative content or activities where we can. For more information please visit What Support is Available and for more guidance please visit Studying o Screen.

Feedback and contact information

If you find that a certain section of our website is not accessible and you can't get access to the information that you need <u>please use this form to request support</u> and we will ensure to you are provided with the information you require. You will need to provide your contact details and PI if you are a student so we can get back to you. You should expect to hear back from us within 5 working days.

The OU is very experienced in meeting accessibility needs for our students. In many cases we are able to provide module and other study support materials in alternative formats for students who indicate a need for this when completing a Disability Support Form

What happens if we do not comply?



Government Digital Services (GDS)

The Government Digital Services (GDS) are the UK regulators, who regularly check on how well the public sector is meeting accessibility requirements. If GDS identifies accessibility issues, there is a very tight timeframe of 12 weeks in which to respond, identify and fix accessibility issues, and publish an updated accessibility statement.

Failure to comply could lead to financial, reputational and legal damages. Steps to consider if you are contacted by GDS:

- Emails from GDS are often non-descript and can easily be missed. Please pay attention to emails
 that mention website accessibility auditing and that come from the following email address:
 accessibility-monitoring@digital.cabinet-office.gov.uk.
- Create a working group with colleagues with the expertise to ensure all identified issues are resolved.
- Other libraries may also be audited at the same time. You could share insights with one another, which might help apply pressure for fixes from Ex Libris.



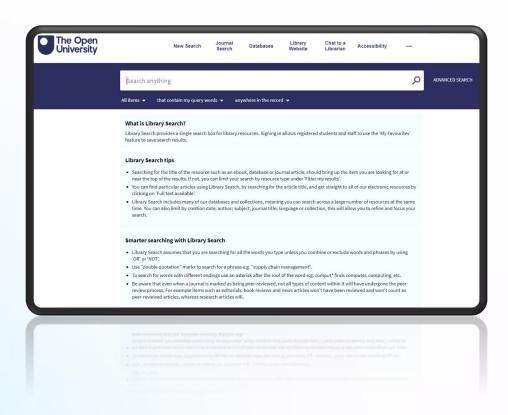
Free online accessibility course



Why we decided to share our knowledge

- Through the work that we do as business-as-usual, we have gained many skills which will help other institutions make their libraries more inclusive and compliant.
- After attending some international conferences, we were approached by other universities to give guidance and advice on accessibility testing and compliance.
- So, we're sharing what we know. We have created a free course for academic libraries, exploring the practicalities of centring digital accessibility in the services they provide.

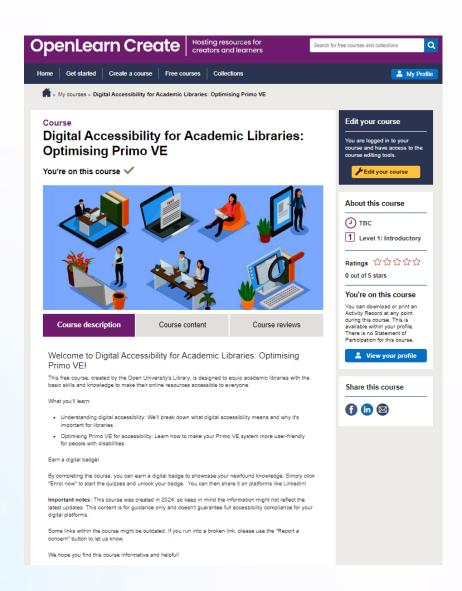




The format we have chosen

- We have chosen to create a free online course using our in-house digital education platform, OpenLearn Create.
- We are very privileged to have this option through our institution, and to have the knowledge within our team to build one of these courses.
- Although this approach took quite a lot of input from us to actually build the course, we can now share it with anyone who has an interest in digital accessibility.





What we are sharing

The content we have created applies to Primo VE, our discovery tool

The course covers:

- What is digital accessibility?
- Understanding your users
- Legislation and compliance worldwide
- A downloadable accessibility WCAG checklist
- A video tutorial on auditing Primo VE
- Guidance on accessibility fixes
- Examples of meeting accessibility requirements in the UK
- A final quiz on everything you have learnt



Upon completion of the course, learners will get a digital badge!



Digital Accessibility for Academic Libraries: Optimising Primo VE

Free online course Enrol now!







Enrol now!

The <u>course</u> is open for enrolment!

- It is completely free
- Only 2-3 hours to complete
- Upon completion you can download your digital badge

To enrol on the course, please scan the QR code.

If this is your first visit to OpenLearn Create, you need to register for a free account. Then you can login on the site and select "Enrol now" for this course. This will allow you to track your progress and earn your digital badge upon completion, all for free.





Thank you

For more information or enquiries, email

Library-projects@open.ac.uk



The Open University