

Using Collection Discovery to manage wellbeing and leisure print book collections

Eleanor Ann Lund, Information Assistant e.lund@exeter.ac.uk



Agenda

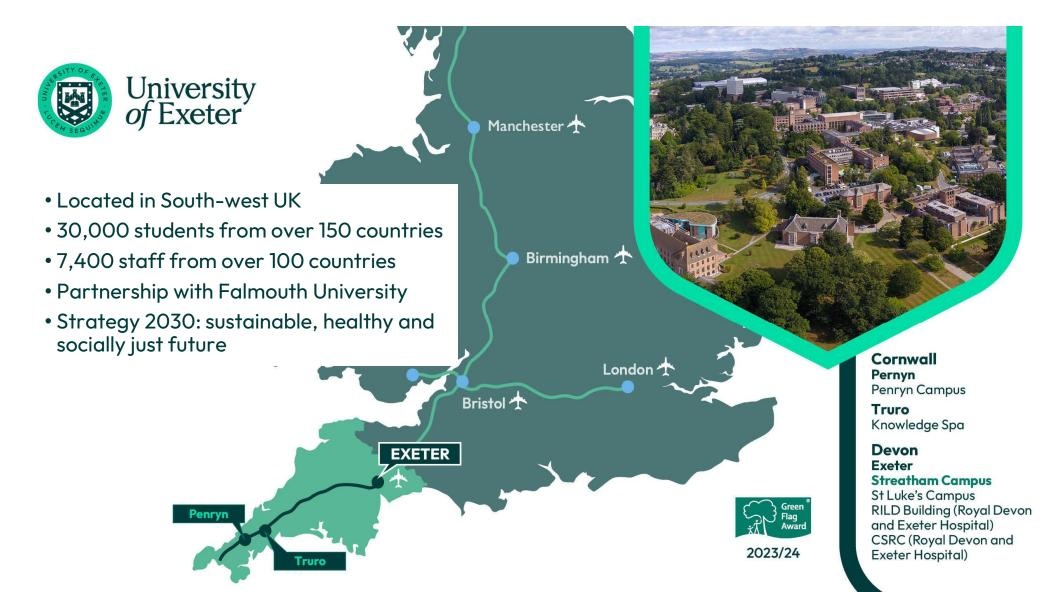
- Contexts
 - University of Exeter
 - Wellbeing and Leisure Collections
 - University of Exeter Library
- Project initiation and planning
 - Why start a new project?
 - What needs to be done?
- Doing the work
 - Creating collections in the Sandbox
 - Manual tidying work
- Measuring success





Contexts

University of Exeter
Wellbeing and Leisure Collections
University of Exeter Library





Wellbeing and Leisure Collections

- A shift in how society thinks and speaks about mental health over the past decade or so
- Reading Well Scheme booklist scheme beginning in public libraries in 2013
- Increasingly part of Academic Library services
 - Probably still mostly voluntary/interest-led, but hopefully beginning to be embedded in paid roles
- Physical and digital spaces; print, e-books, audiobooks; games; arts and crafts ...
- Collaborations with wellbeing services, student union, students and staff, other libraries...






University of Exeter Library's Wellbeing and Leisure Collections

- LibGuide highlighting vast range of resources
 - Formats e.g. Audiobooks, e-books, digital resources, games collection, film & tv playlists
 - Topics e.g wellbeing, fiction, award winning books, exploring devon, graphic novels – all linking to curated reading lists on Talis
- Permanent displays
 - Wellbeing and Leisure; Exploring Devon; Study Skills; Climate Emergency
- Temporary displays
 - Calendar of annual events including Black History Month, LGBT+ Pride, South Asian Heritage Month
- University of Exeter Library went live with Ex Libris systems in July 2023

owse audiobooks and e-books on our Libby scover all the books in the Wellbeing Collection Explore the Leisure / Fiction Book Collection he Digital Wellbeing materials if you are off-crary Wellbeing Games Collection is also available to the contract of th







Project initiation and planning

Why start a new project?

What needs to be done?



Why start a new project?

Project aims:

- To promote the wellbeing and leisure collections
- To see if manual processing of new print items and temporary displays can be streamlined
- To share findings with the wider team so they can consider ways they might use this feature and save staff time in figuring out how to do it!
- To connect our new discovery platform (Primo VE) to the physical resources, LibGuides, and Talis lists to increase reach.
- Strict scope
 - Define collections using existing Talis lists
 - Print books only





What needs to be done?

- Create examples in the Sandbox
 - Collections and sub-collections
 - Using logical sets so the collections update automatically when physical items are processed
 - Use internal note fields to create the sets
 - Steps which would have been done to the item anyway to prepare for use in lists and displays
- Manual tidying in live Alma environment
 - Cross-check between Talis and Alma to ensure all items are captured
 - Check holdings: location and classmark prefix
 - Check item notes: fulfilment note ('Return to Display Stand') and internal notes identifying topics and displays the item is part of
- Get team feedback, make changes, go live, measure success!





Doing the work

Create examples in Sandbox Manual tidying in live Alma



Creating collections in the Sandbox

- 1. Create logical sets of physical titles
- 2. Create a default itemized collection
 - a. Activate the Synchronize All Logical Collections Job
- 3. Create top-level collections
 - a. Add titles (if required) using logical sets
- 4. Add sub-level collections
 - a. Add titles using logical sets
- Upload thumbnail images so it looks nice
- Be aware of Sandbox refresh times

Study Skills Internal Note Physical titles Logical Institution only Created by Created On 07/ 16:00:26 BST Exploring Devon Internal Physical titles Note Institution only Logical Created by (2) Created On 07/ 15:59:43 BST Physical titles

Wellbeing & Leisure Internal Note

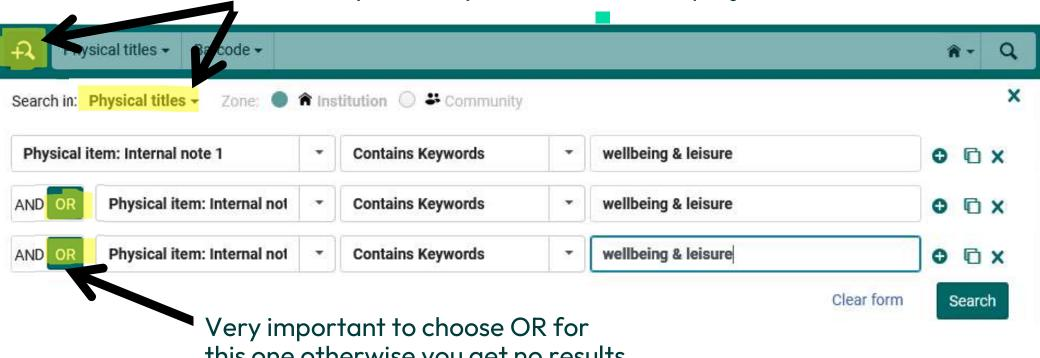
Q Logical

Created by Created On 07/



1. Example query for logical set

You'll probably use the Advanced Search I have only used Physical Titles for this project



this one otherwise you get no results



Go to Manage Collections Click Add Top-Level Collection

- Title Default Itemized Collection
- Check Suppress from Discovery
- Name Default Itemized Collection
- Choose a Library
- Save

0 rows selected ◆ Add Top-Level Collection Move Selected Reorder Selected * Collection Name Description Creation Date Wellbeing & Leisure Collections -07/09/2024 15:16:19 BST **Annual Displays** 07/09/2024 22:22:58 BST Required to create logical collections. This is the default itemized collection to allow the Synchronize All Logical **Default Itemized Collection** Collections job to run. 07/09/2024 15:26:00 BST REMEMBER TO TICK 'SUPPRESS FROM DISCOVERY'

2. Default itemized collection

In Alma configuration

- Go to Resource Management Jobs Configuration
- Link default itemized collection to Synchronize All Logical Collections Job





Top-level and sub-level collections have the same requirements

Title

- will be the 245 \$a of the Collection's bibliographic record
- it is recommended that this is the **same as the Collection Name**
- Must be unique among all top-level collections

Check the Logical Collection box

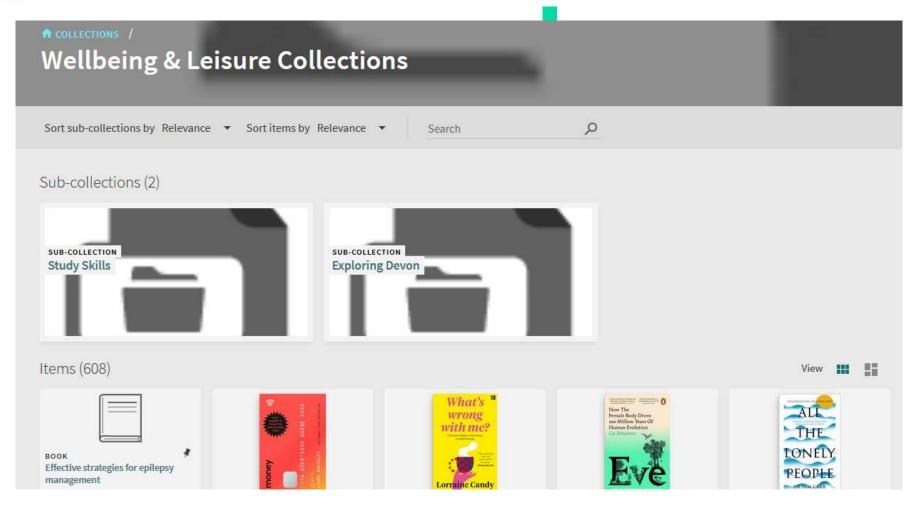
3. Adding Collections

Top Level Collection

Bibliographic Record Informa	ation			
	y-			
Record Format	MARC21 Bibliographic			
Title *				
Title				
Suppress from Discovery				
General Information				
Name *				
2000 PAGE				
Description				
Library *		:=	0	External System
Library	li li	100	•5	External System
Logical Collection				Thumbnail
zegiczi concodon				Upload



3a. A top-level collection with both titles and sub-collections





Manual tidying work

Work through print books in Talis lists and check each item in Alma for:

- Correct location e.g. FORUMWELL
- Classmark prefix e.g. Study Skills Display
- Fulfilment note 'Return to Display Stand'
 - Permanent display items only
- Internal note/s
 - Wellbeing & Leisure on all items
 - Some items fall under more than one collection
 - If there are more than 3 notes needed can use pipe key "|" to separate collection names





Measuring success

- Is the processing easier?
 - Steps/time taken for processing new items and setting up temporary displays
- Is there increased:
 - Traffic to LibGuide/Talis
 - Borrowing of print
 - Usage of e-
 - Book recommendations
 - Engagement and feedback
- Will other teams use it?
 - Integrate import profiles with collections for e.g. Special Collections, Archives





Thank you for listening.

Any questions?

Eleanor Lund <u>e.lund@exeter.ac.uk</u>

